

MASTERY WORKSHOPS ON DVD SERIES #7



Introduction

About Alain Briot -> link Colophon -> link

- Preface -> pdf + audio
- Introduction to the Vision Mastery DVD -> pdf + audio
- Personal style & vision differences-> pdf + audio
- About learning art & Vision-> pdf + audio
- Vision Mastery Workshop on DVD Layout-> pdf

Vision is the true creative rhythm. Robert Delaunay



Help -> pdf

Copyright notice -> pdf







MASTERY WORKSHOPS ON DVD SERIES #7



Table of Contents

SECTION A: DREAMING

What is Vision?

- What is vision? -> pdf + audio
- What is a visionary? -> pdf
- Vision & competition -> pdf
- Vision is voice -> pdf
- Our vision reflects how we see the world -> pdf
- Rediscovering the commonplace -> pdf + audio
- Art gets pushed back -> pdf



My Vision

- My Vision-> pdf + audio
- In defense of icons -> pdf
- About my work -> pdf
- My journey to vision -> pdf
- My aesthetic likes and dislikes -> pdf
- Personal manifesto -> pdf + audio









MASTERY WORKSHOPS ON DVD SERIES #7



Table of Contents

Section B : Evaluating

I would like to recapture that freshness of vision which is characteristic of extreme youth when all the world is new to it. Henri Matisse



Evaluating your Vision

- How to evaluate your vision -> pdf + audio
- From passion to vision -> pdf
- Vision & passion -> pdf
- In praise of amateurs -> pdf
- Why do we photograph? -> pdf
- Acquiring vision -> pdf
- What are your preferences? -> pdf
- Vision statement -> pdf + audio
- Vision statement examples -> pdf
- My vision statements -> pdf
- Vision tests -> pdf + audio
- Testing for the presence of vision -> pdf + audio
- The wall of vision -> pdf

An artist is not paid for his labor but for his vision. James Whistler









MASTERY WORKSHOPS ON DVD SERIES #7



Table of Contents

SECTION C : PLANNING

Throughout the centuries there were men who took first steps, down new roads, armed with nothing but their own vision.

Ayn Rand

5

Planning your Vision

- Vision planning introduction -> pdf + audio
- Hard skills & soft skills -> pdf
- Raising your standards -> pdf
- Inspiring locations -> pdf
- Vision & flow -> pdf + audio
- Vision & gear -> pdf
- Vision & creativity -> pdf
- Creativity remembered -> pdf
- Just say yes in 1100 words -> pdf
- Just say yes revisited -> pdf

Your neighbor's vision is as true for him as your own vision is true for you.

Miguel de Unamuno









MASTERY WORKSHOPS ON DVD SERIES #7



Table of Contents

SECTION D : CREATING

6

Creating your Vision

- Introduction -> pdf + audio
- What is fine art photography -> pdf
- What is art -> pdf
- Notes on art & photography -> pdf
- Photography movements -> pdf
- Proust, art & photography -> pdf
- How to develop vision -> pdf
- Revealing the artist within -> pdf



7

Visionary Approach

- Introduction -> pdf + audio
- About field work -> pdf
- About studio work -> pdf
- Forsaking criticism -> pdf
- Artistic & painterly approach -> pdf
- Mentors & role models -> pdf
- Creativity top fourteen -> pdf









MASTERY WORKSHOPS ON DVD SERIES #7





Examples of Vision #1

- Introduction -> pdf + audio
- Example 1-Sand waterfall -> pdf
- Example 2-Image & mat size -> pdf
- Example 3-Cloudscape hoodoo -> pdf
- Example 4-Mt Valley avant garde -> pdf
- Example 5-Zabriskie moonset -> pdf
- Example 6-Blue mesa -> pdf
- Example 7-Shadow detail -> pdf
- Example 8-White sands -> pdf
- Example 9-Sunrise reflections -> pdf
- Example 10-Mission & ladder -> pdf + audio
- Example 11-Arches sepia -> pdf + audio



Examples of Vision #2

- Example 12-White is white -> pdf + audio
- Example 13-Black is black -> pdf + audio
- Example 14-Composition help -> pdf + audio
- Example 15-Canyon metate -> pdf + audio
- Example 16-Lone pine pano -> pdf + audio
- Example 17-White sandstorm -> pdf + audio
- Example 18-Zabriskie point -> pdf + audio
- Example 19-Sierra arch clouds -> pdf + audio
- Example 20-Watchman sunset -> pdf + audio
- Example 21-Sandstone waves BW -> pdf + audio
- Example 22-Moebius arch -> pdf + audio



Examples of Vision #3

- Example 23-Playa sunrise -> pdf + audio
- Example 24-Lake powell -> pdf + audio
- Example 25-Foreground merge -> pdf + audio
- Example 26-Eye of the wind -> pdf + audio
- Example 27-Badwater lake -> pdf + audio
- Example 28-Alabama sunset -> pdf + audio
- Example 29-Zion fall -> pdf + audio
- Example 30-White sands moon -> pdf + audio
- Example 31-Turquoise skies -> pdf + audio
- Example 32-Chelly sunrise -> pdf + audio
- Example 33-Late afternoon -> pdf + audio
- Example 34-Fisheye 8-12mm -> pdf + audio















MASTERY WORKSHOPS ON DVD SERIES #7



Table of Contents

SECTION E : REFINING

Where there is no vision, there is no hope. George Washington Carver

Visual Consistency

- Acquiring visual consistency -> pdf + audio
- Visual consistency examples -> pdf

Great art is the outward expression of an inner life in the artist, and this inner life will result in his personal vision of the world. Edward Hopper











MASTERY WORKSHOPS ON DVD SERIES #7



Table of Contents

SECTION F : ACHIEVING

Your vision will become clear only when you can look into your own heart.
Who looks outside, dreams; who looks inside, awakes.
Carl Jung

Assembling a Body of Work

- Introduction -> pdf + audio
- What is a body of work -> pdf
- From photographs to body of work -> pdf + audio
- What can a body of work include? -> pdf
- Assembling your body of work > pdf
- Categorizing your work -> pdf
- Characterizing your vision -> pdf
- Body of work statement -> pdf

The only thing worse than being blind is having sight but no vision.

Helen Keller









MASTERY WORKSHOPS ON DVD SERIES #7



Table of Contents

Everyone pretends to understand art.

As if it matters. We don't need to understand it.

We need to love it.

Claude Monet

13 My Body of Work

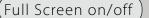
- What I learned from my body of work -> pdf + audio
- Talking about my body of work -> pdf
- Body of work storage -> pdf + audio
- Body of work statement -> pdf

I don't need to be explained why or how
I should understand painting.
M. Choquet











MASTERY WORKSHOPS ON DVD SERIES #7



- Introduction -> audio
- Body of work description -> pdf + audio
- 1 Car pencil drawings -> pdf
- 2 Gouache & ink paintings -> pdf
- 3 Beaux Arts drawings -> pdf
- 4 Beaux Arts oil paintings -> pdf
- 5 Watercolor paintings -> pdf
- 6 Colored pencil drawings -> pdf
- 7 Cibachrome landscapes -> pdf
- 8 Airbrush paintings -> pdf
- 9 Parties du corps -> pdf
- 10 Trottoirs -> pdf
- 11 Intimites -> pdf
- 12 Paysages -> pdf
- 13 Enfants -> pdf
- 14 Norway -> pdf
- 15 Venise -> pdf
- 16 Monza F1 1984 -> pdf
- 17 Voyage & voyageurs -> pdf
- 18 Color prints -> pdf
- 19 Le Cuir -> pdf

14

Body of Work Collection

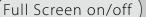
- 20 Paris -> pdf
- 21 4x5 Polaroids 1983 -> pdf
- 22 Navajo rug drawings -> pdf
- 23 Leatherwork -> pdf
- 24 Ink paintings -> pdf
- 25 Ink drawings -> pdf
- 26 Ink stampings -> pdf
- 27 Nude pencil drawings -> pdf
- 28 Still life drawings -> pdf
- 29 Pastel drawings -> pdf
- 30 Perspective pencil drawings -> pdf
- 31 Positive-negative space -> pdf
- 32 Jewelry ink drawings -> pdf
- 33 Black and white southwest landscapes -> pdf
- 34 Black and white NAU darkroom prints -> pdf



- 35 Matted Polaroid prints -> pdf
- 36 Polaroid color enlargements -> pdf
- 37 Polaroid transfers -> pdf
- 38 Darkroom prints collages -> pdf
- 39 Dot matrix prints -> pdf
- 40 Laser prints -> pdf
- 41 Michigan digital collages -> pdf
- 42 MTU teaching posters -> pdf
- 43 Michigan color chemical prints -> pdf
- 44 Rock art rubbings -> pdf
- 45 Rock art Iris prints -> pdf
- 46 Rock art digital paintings Iris prints -> pdf
- 47 Digital inkjet artist proofs -> pdf
- 48 Inkjet prints color + black & white -> pdf
- 49 Southwest decor matted photographs -> pdf
- 50 Wood mounted pieces -> pdf
- 51 Digital photographic collages -> pdf
- 52 Textured photographs -> pdf
- 53 Car photography -> pdf
- 54 Landscape blurs -> pdf
- 55 Epson prints in home gallery -> pdf











ALAIN BRIOT PERSONAL VISION MASTERY Workshop on DVD

MASTERY WORKSHOPS ON DVD SERIES #7



SECTION G: REWARD

Visit beautiful-landscape.com

Your Legacy

- Vision and legacy -> pdf + audio
- Vision changes with time -> pdf

- Vision & success -> pdf + audio
- Procrastination -> pdf
- Fear & art -> pdf
- Time, vision & efficiency -> pdf
- Vision and purpose -> pdf
- Twelve ways to do more photography -> pdf
- Reaching your goals -> pdf + audios
- Prioritizing -> pdf
- Passion, commitments, achievements -> pdf
- Steps to mastery -> pdf











MASTERY WORKSHOPS ON DVD SERIES #7



Table of Contents

Conclusion

17 Conclusion

In order to be a good photographer, you have to work more on your emotions than on your technique. Paul Caponigro

- Conclusion -> pdf + audio
- Postface -> pdf + audio

Be Yourself. Everyone else is already taken. Oscar Wilde









MASTERY WORKSHOPS ON DVD SERIES #7



Table of Contents

REFERENCE FILES

1 - Introduction & List

• Introduction -> pdf + audio

- 2 YOUR LIBRARY
 - Building your library
- 3 BOOKS ABOUT VISION
 - Recommended readings

No one is an artist unless he carries his picture in his head before painting it, and is sure of his method and composition. Claude Monet

4 - PERSONAL STYLE MOVEMENT

Manifesto

5 - QUOTES

- Vision quotes
- Experimentation quotes
- Mastery quotes

6-MENTORING PROGRAM

- Description
- Print & Portfolio Review
- Registration form

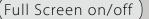
7-THE BOOK

Description



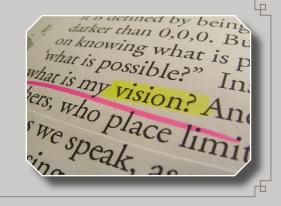








MASTERY WORKSHOPS ON DVD SERIES #7



CONTENTS PAGE

Introduction

1 - Introduction

SECTION A: DREAMING

 $\it 2$ - What is Vision

3 - My Vision

SECTION B: EVALUATING

 \mathcal{A} - Evaluating your Vision

SECTION C: PLANNING

5 - Planning your Vision

SECTION D: CREATING

6 - Creating your Vision

7 - Visionary Approach

 δ - Examples of Vision # 1

 ${\it 9}$ - Examples of Vision #2

10 - Examples of Vision #3

SECTION E: REFINING

11 - Visual Consistency

SECTION F: ACHIEVEMENT

12 - Assembling a Body of Work

13 - My Body of Work

14 - Body of Work Collection



SECTION G: REWARD

15 - Your Legacy

16 - Vision and Success

Conclusion

17 - Conclusion

Additional Files

7 - Reference files

 \uparrow - Vision images #1 and #2

f - Alain's biography

7 - Jonathan Swift quote

 \mathcal{T} - Collophon

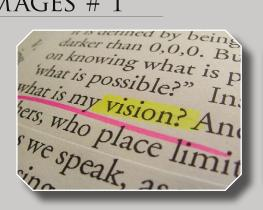




VISION IMAGES # 1

































VISION IMAGES # 2





































ALAIN BRIOT

Website: beautiful-landscape.com

Email: alain@beautiful-landscape.com

<u>Project Specifics</u>: This tutorial DVD was created in 2013 and 2014 in Vistancia, Arizona.



Originally from Paris, France, I have lived in the United States since 1986. Making my home in Arizona, my favorite photographic locations include Navajoland, where I lived for 7 years, the Grand Canyon and the rugged canyonland wilderness of Southern Utah and Northern Arizona.

The choice of which camera I use is based on my vision for each image. In the past I have worked with 4x5 and 35 mm. Currently I work with 35 mm occasionally and with medium format digital primarily. Because the majority of my work is printed large, and because of the quality requirements of Fine Art, I favor large and medium format cameras.

My goal is to create photographs that demonstrate my vision. My equipment, be it cameras, software, printers, etc. is chosen for its ability to make this possible. My vision of the landscape is of a place of beauty, a place where we can experience a direct contact with nature, a place where we can find respite from the pressures and stresses of the 21st century, a place where we can find inspiration and freedom of expression.

The quality of my work is the results of two factors: hard work and natural abilities. I have been an artist all my life and I was never pushed to make art either by my parents or anyone else. I had, undoubtedly, a personal attraction for creative endeavors and for all things artistic. However, only through hard work did this natural ability result in the work I am creating today.

I started photography in 1980 and it took me years before I started creating satisfying images.

I had very high expectations for the first photographs I took, but the outcome of my early efforts was disappointing. I realized early on that persistence regular practice and a focus on study were required to succeed.

Today I have made what was originally a hobby into a successful profession. I make a living from the sale of my Fine Art Prints, I write books, create photography tutorials and teach photography workshops. I also have a significant amount of free time during which I enjoy practicing hobbies and collecting art.

If you are not satisfied with your current results, do not despair. It took me years of constant study, practice and dedication to create images that satisfy me. Succeeding in the creation of Fine Art Photographs is not an easy endeavor. However, dedication and persistence go a long way towards achieving successful results, and so does regular study with dedicated teachers who are where you want to be.

If you want to learn more about the process of achieving success in photography, I recommend reading my essay titled *Rethinking Talent* in which I describe the disappointment I experienced when saw the results of my early photographic efforts.

One of my goals in creating this DVD tutorial was to help you make the best use of your time by providing you with knowledge that took me years to acquire and refine. It is my sincere hope that this tutorial will make your journey faster, easier and, above all, fun and enjoyable.

Affair Being



Vision is the art of seeing what is invisible to others.

Jonathan Swift







Images and text Copyright © Alain Briot 2014
Alain Briot
PO Box 12343
Glendale, AZ 85318
800-949-7983 (USA) and 928-252-2466 (International)

Email: alain@beautiful-landscape.com

This tutorial and the computer files it contains has been sold as a consumer product only for the private and non-commercial use of the original purchaser. The entire contents are Copyright © Alain Briot 2014 and must not be duplicated for any purpose.

www.Beautiful-Landscape.com







